

7716 WILES RD.CORAL SPRINGS, FL 33067

WWW.USPMOTORSPORTS.COM



WHAT'S INCLUDED:


1. FLAT WASHER 2. URETHANE BUSHING **3. STEPPED WASHER** 4. ALLEN BOLT

TOOLS REQUIRED:

16MM SOCKET 8MM ALLEN SOCKET RACHET TORQUE WRENCH TRANSMISSION OR FLOOR JACK 2. 3.




1. Remove the factory 16mm bolt.





2. Raise the differential approximately 1 inch using a floor or transmission jack.



7716 WILES RD.CORAL SPRINGS, FL 33067 www.uspmotorsports.com




3. With the differential raised, install the urethane bushing and flat washer on top of the factory differential mount. Once in place, lower the differential.





4. Install the stepped washer and secure the differential with the supplied 8mm allen bolt.





5. Torque the allen bolt to 55nm.

